

# Joyce Frankland Academy

Newport

**GCSE OPTIONS BOOKLET** 



# **CONTENTS**

<ul> <li>Guidance for Students</li> <li>National Performance Measures</li> <li>Guidance for Students</li> <li>Good Reasons for Choosing Subjects</li> <li>Bad Reasons for Choosing Subjects</li> <li>Careers Guidance</li> </ul>	4 5 6 8 9 10
<ul> <li>Guidance for Students</li> <li>Good Reasons for Choosing Subjects</li> <li>Bad Reasons for Choosing Subjects</li> </ul>	6 8 9
<ul> <li>Good Reasons for Choosing Subjects</li> <li>Bad Reasons for Choosing Subjects</li> </ul>	8 9
Bad Reasons for Choosing Subjects	9
Careers Guidance	10
Careers Galdance	
CORE SUBJECTS	
• English	11
• Maths	12
• Science	13
EBACC CHOICES	
Computer Science	14
• Geography	15
• History	
Modern Foreign Languages	17
• Latin	18
Additional Study Support	19
FREE CHOICES	
Art and Design	20
Business Studies	21
• Drama	22
Design Technology	23
Food Preparation and Nutrition	24
• Media	25
• Music	26
• PE	27
• Photography	28
Religious Studies	29
• Sociology	30
OPTIONS Form	31
SUBJECTS & ROOMS for Options Evening	32

#### INTRODUCTION

#### **CURRICULUM CHOICES AND THE OPTIONS PROCESS**

- The selection of optional subjects at KS4 is one of the crucial moments in any student's secondary education.
- We aim to ensure that the information and guidance provided will support your child through the options process and that their informed choices will lead to the maximisation of their potential.
- This booklet will provide you with information about the curriculum choices for students from September 2020. Some general information about qualifications is provided that is appropriate for this age group. Specific details about the courses we offer is also given.
- The Options Evening on Thursday 13th February will give you and your son/daughter the opportunity to see the range of opportunities that are available to students and speak to the various subject staff about particular subjects. There will also be two presentations in the Hall (at 5pm and 6pm) to give further information about the Options process. You will be invited to one of these sessions.
- Your son/ daughter's Options forms will need to be completed online (Options Online)
  using the SIMs Parent App. If for any reason you have technical difficulties which means
  this is not possible then a paper form should be submitted. This should be actioned by
  Friday 28<sup>th</sup> February.
- In March, you and your son/ daughter will have a personalised interview with a member of the Academy Leadership Team in which their provisional option choices, career progression and learning pathways will be discussed and refined if necessary.
- Students will receive final confirmation of their Key Stage 4 (Year 9) programme of study in May.



## **GUIDANCE FOR STUDENTS**

# THE OPTIONS PROCESS IS ABOUT YOUR QUALIFICATIONS AND YOUR FUTURE.

The National Curriculum requires all pupils to study English, Mathematics, Science, ICT, Core PE, PSHEE, RE and SMSC. At JFAN this is organised as follows:

- English leading to GCSEs in English Language and English Literature
- Mathematics
- Science (either Trilogy or the individual Sciences)
- Core PE

PSHEE, RE and Social, Moral, Spiritual and Cultural (SMSC) experience will be covered throughout all areas of the curriculum. This has been mapped in detail across the academy to ensure all students receive a high quality education in these areas. Where necessary the timetable is flexible and we will use this to get students together as a whole year group so they can benefit from a full range of opportunities and experiences. All students will have opportunities for the use of ICT across the curriculum.

In Core PE, students continue to access 4 hours of PE per fortnightly cycle as part of their curriculum provision. A variety of activities are offered to further their experiences in a range of sports as well as types of physical activity. This will enable students to understand how to fulfill a healthy active lifestyle during school and after they leave education, including planning fitness activities and how diet and lifestyle choices will affect your health.

A full program of Co-curricular activities support the curriculum provision and are open to all students.

#### THE ENGLISH BACCALAUREATE (Ebacc)

The government introduced the English Baccalaureate in order to ensure that students follow a broad and balanced curriculum and to recognise the achievements of students who obtain GCSE grade 5 or above across a suite of academic subjects. It is not a qualification in itself, but is one way of recognising the achievements of students who achieve grade 5 or above in six subjects from across the academic spectrum.

To accomplish the Baccalaureate, you need to achieve grade 5 or above in English, Mathematics, Double or Triple Science, Geography or History and a foreign language.

You don't need to have studied all of these to go to university, but having your GCSE mix steered towards English Baccalaureate subjects will help keep your options open. At present, universities are continuing to base their offers on A level grades. Competition for places for some universities and courses has meant that they are looking at GCSE grades, and subjects studied, in some cases.

#### NATIONAL PERFORMANCE MEASURES

### **GCSE Grading**

In 2017 a new grading scheme was brought in alongside a new GCSE curriculum in England. The highest grade is 9, whilst 1 is the lowest, not including a U (ungraded). The new numerical grades now apply to all subjects.

There is no exact equivalence between the old and new GCSEs. However, grades 7 and above are roughly equivalent to the old grades A-A\*, and grades 4-6 are roughly equivalent to the old grades C-B.



League tables report the percentage of students who achieve a 'strong pass' (5 or above) in both English (either Language or Literature) and Maths, and also in the EBacc subjects. The number achieving a 'standard pass' (4 or above) is also reported.

## **Progress 8 & Attainment 8**

Progress 8 is a measure of the progress children make between the end of primary school and the end of secondary school. It's designed to encourage good quality teaching across a broad curriculum.

The measure is based on students' progress calculated across their best eight subjects which must include the following: English Language and Literature; Mathematics; three other EBacc subjects (Sciences, Computer Science, Geography, History and languages); and three further subjects, with English and Maths being double weighted to reflect their importance. Attainment 8 is the average raw point score across the same 8 subjects.

At Joyce Frankland Academy all students are encouraged to pursue the English Baccalaureate. All students must follow a curriculum that meets the Progress 8 profile; they need at least **one EBacc** subject (other than Science) as part of their GCSE Options.



## **GUIDANCE FOR STUDENTS**

# THE OPTIONS PROCESS IS ABOUT YOUR QUALIFICATIONS AND YOUR FUTURE.

This year we are introducing a staggered KS4 curriculum. This is to ensure that students study a broad and balanced curriculum. It also allows students the time to decide which Humanities subject (Geography or History) that they would like to continue with at GCSE level.

In **Year 9** all students will study:

- English
- Maths
- Science
- Geography
- History
- Core PE
- PSHE
- and two Options subjects (Art & Design, Computer Science, Design & Technology, Drama, Food Preparation & Nutrition, French, German, Latin, Music, Photography, Spanish).

We would anticipate that most students study a language and one other subject.

In **Year 10** all students will study:

- English
- Maths
- Science
- Geography
- History
- Core PE
- PSHE
- their two Year 9 Options subjects
- and two other Options subjects (History, Geography, Business Studies, Media Studies, GCSE PE, Cambridge National Level 2 Certificate in Sport Science, Sociology).

We would anticipate that most students choose history or geography and one other subject.

Year 10 Options will not be selected at this stage, however, you should be considering potential combinations of subjects to ensure that they allow you continue to your desired destination. This will be discussed with you during your personalised Senior Leadership Team meeting.

## **GUIDANCE FOR STUDENTS**

THE OPTIONS PROCESS IS ABOUT YOUR QUALIFICATIONS AND YOUR FUTURE.

We are aiming to use a blocking structure which we anticipate will be similar to that shown below. Therefore to maximise the chance of getting your Option Choices, we suggest you select **one Option from each block**, as well as **one reserve.** 

Year 9 Options		Year 10 Options	
Option A	Option B	Option C	Option D
Art & Design Computer Science Food Technology French German Music Spanish	Art & Design Design & Technology Drama French Spanish Latin Photography Religious Studies	Business Studies Geography History Media Studies GCSE PE	Business Studies Geography History GCSE PE Sport Science Sociology

Some courses may not run if the numbers picking the subject are too small. Likewise some subjects are limited by facilities and resources and therefore we have to impose maximum group sizes and numbers of classes. Due to this, we ask that all students pick one reserve subject. We will, however, do our very best to satisfy as many of each student's option choices as possible.



## **MAKING YOUR CHOICES**

#### **GOOD REASONS**

## FOR CHOOSING SUBJECTS

Students are now approaching a very important stage of their education where key decisions need to be made. It is important that students think carefully about these choices as they will have a direct impact on later decisions about potential Level 3 courses (A Level equivalents) and apprenticeships and ultimately about university routes should that be their preference. And, of course, the world of work.

#### **Build on success:**

- Choose subjects in which you feel you will do well.
- Use your school reports to help you make an informed choice.

#### Go for motivation:

- Choose subjects which interest you.
- You are then likely to work hard and do well.

#### **Choose subjects which match your learning needs:**

- Some students prefer a course with a large quantity of 'project' work and independent learning, others prefer exams. Think about what type of assessment suits you best. Do you do better with coursework or do you prefer written exams? Different courses will suit different students because of the way they are assessed.
- Look carefully at subject areas in which you are successful and at new courses that you have not studied at school so far.



#### Think about your future career:

- Try to consider a balance of subjects. You might have ideas about your future but you could change your mind! That is why we offer a broad curriculum which keeps options for the future open. We want to make sure that you are educated in a way that means you can adapt to changes during your working lives and respond to future opportunities. Use the internet to find out which subjects are required for any career you might be interested in.
- If you do have an idea about the specific career you want to follow, check out the qualifications you need.

#### **Beyond 16:**

- You will be expected to stay in some form of education or training beyond the age of 16.
- Many students will stay in school and enter the Sixth Form, where the courses cater for a wide range of ability and interests; however, a college or employment with training is also an option.
- Some students will continue their education and training at college or with an employer.
- Ask for advice from your teachers, parents and other students.

## **MAKING YOUR CHOICES**

# BAD REASONS FOR CHOOSING SUBJECTS



Picking a subject just because your friend is doing it - the subject might not suit you and you may not be in the same class anyway!



Your parents enjoyed it when they were at school - it will probably have changed since then, and you may have different talents from your parents in any case.



It's new and you're not sure what it's like but you hope it might be good. Pick a subject for positive reasons, not just because you can't think of anything else... and find out something about it first!



You like the teacher you've got this year and you'd really like to work with them next year – there is no guarantee you will get the teacher you want as many departments have more than one teacher at this level.



Coursework overload! Don't pick several subjects with lots of project work or rehearsals unless you are prepared to put in the time. Some students will cope with a large coursework load, but many will not.



Assuming you know what you need for a career without actually checking – for example, many people assume that you need Biology A Level to become a doctor, when in fact the essential subject is Chemistry.





## **Careers GUIDANCE**

Careers guidance is an integral part of the Academy's provision in respect of the choices to be made for Key Stage 4 and beyond. All students will be introduced to a variety of careers advice and guidance. Students also spend time with their Form Tutor looking at possible post-16 choices and career paths as well as being introduced to a wide range of careers. All students are also offered a guidance interview in Key Stage 4 with an independent Careers Advisor.

There is an important opportunity to attend the annual regional Careers Fair that we organise in collaboration with other secondary schools.

Discussions about Careers are embedded across the curriculum. Transferable skills are identified and developed alongside academic knowledge. We are working to provide meaningful and useful contacts with professional people at appropriate intervals throughout the scholastic career of each student.

It is our aim to help our students to go on to become a positive impact in their chosen field.

#### **Useful WEBSITES**

https://nationalcareersservice.direct.gov.uk

This is the national careers service website. It has information on planning for your career and includes lots of useful information on different jobs - have a look at the Job Profiles.

http://icould.com/

This careers website includes a whole section on how GCSE choices can affect your future. See the section on "Focus on Choices at 14"

http://www.futuremorph.org

Future Morph website is designed to show 14-18 year olds career routes that studying science, technology, engineering and maths can lead to.

http://careersbox.co.uk

Careersbox is a free online library of careers related film, news and information.

https://guest.startprofile.com/

A careers website which can help you find out about a range of different careers. This section on "Choosing Your Career" is a good starting point.

https://www.ucas.com/careers-advice

Search for courses through this UCAS website for both Pre-16 courses and Post- 16 courses.

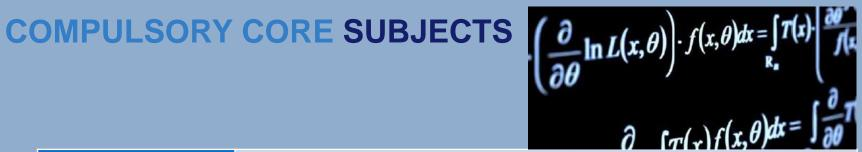
https://www.informedchoices.ac.uk/

Gives details about which subjects should be studied to lead to specific university courses



# **COMPULSORY CORE SUBJECTS**

C 11 1		<u></u>	
Subject	English Language and English Literature		
Exam Board	AQA		
Overview	English Language involves both a reading and writing component. Students hone their writing skills across a range of styles and genres and study a range of different texts from 19th, 20th and 21st centuries, which are high quality and challenging. These texts will cover a range of genres of fiction and non-fiction. Students are encouraged to read for pleasure as much as possible to help them to develop independent critical awareness of texts.  There will be a speaking and listening component, which is now called Spoken Language. Here students will undertake activities such as debating and formal presentations.  In English Literature there is a focus on students studying high quality, intellectually challenging and substantial whole texts. Students will be encouraged to consider different interpretations of theme, character, authors' linguistic choices and contextual factors that have influenced a text. They will have the opportunity to debate tasks, challenge preconceptions of texts and develop a critical understanding.  Key texts that will be studied are:  A Shakespeare play.  A C19th novel.  Selection of poetry since 1789 including romantic poetry.  Fiction or drama from the British Isles from 1914 onwards.		
Course Structure	The course is linear with final examinations at the end of Year 11. All pupils follow the pathways outlined below for Language and Literature. Papers are no longer tiered in English and so all students, regardless of ability, complete the same examinations.		
Assessment	English Language GCSE	English Literature GCSE	
	Paper 1 Written exam Explorations in Creative Reading and Writing 1 hour 45 minutes 50% of GCSE  Paper 2 Written exam Writers' Viewpoints and Perspectives 1 hour 45 minutes 50% of GCSE	Paper 1 Written exam Shakespeare and the 19th-century Novel 1 hour 45 minutes 40% of GCSE  Paper 2 Written exam Modern Texts and Poetry 2 hours 15 minutes 60% of GCSE	
Career Opportunities	Journalism, broadcaster, teacher, author		
Further Information	Ms M Hickey m.hickey@jfan.org.uk		



	$O = \{T(x)\} \{X, U\}^{m} = \{0\}$	
Subject	Mathematics	
Exam Board	Edexcel	
Overview	Students will learn that Mathematics can be used to develop models of real situations, and that the effectiveness of these models varies depending on how the situation has been simplified and the assumptions that have been made. Students will need to be able to recall, select and apply mathematical formulae.  The study of Mathematics is broken down into the following: Number, Algebra, Ratio & Proportion, Geometry and Measures, and Probability & Statistics.  Topics taught increase progressively in both challenge and difficulty from one year to the next.  The curriculum aims to enable students to:  1. Develop fluent knowledge, skills and understanding of mathematical methods and concepts  2. Acquire, select and apply mathematical techniques to solve problems  3. Reason mathematically, make deductions and inferences and draw conclusions  4. Comprehend, interpret and communicate mathematical information in a variety of forms appropriate to the information and context.	
Course Structure	The course is linear with final examinations at the end of Year 11. There are two tiers of entry for the GCSE examination (with defined content for each tier):  Higher – for students with target grades of 6 or above  Foundation – for students targeting Grades 1 – 5	
Assessment	The qualification consists of three equally-weighted written examination papers of 1 hour 30 minutes. Individual papers are not graded. All three papers are taken at the same tier of entry. A final decision on tier of entry is not made until Year 11.  A scientific calculator is required for two of the papers.	
Career Opportunities	Statistician, Aerospace Engineer, Data Analyst, Meteorologist, Investment Analyst, Higher Education Lecturer, Accountant, Financial Risk Analyst, Banker, Teacher	
Further Information	Mrs L Thurston I.thurston@jfan.org.uk	

# **COMPULSORY CORE SUBJECTS**



<u> </u>	thallium lead bismuth polonium astatine radon		
Subject	Science (Trilogy or individual Sciences – Biology, Chemistry, Physics)		
Exam Board	AQA		
Overview	The study of science at GCSE is taught in the three discrete strands. Biology, Chemistry and Physics. All students are taught by subject specialist teachers in all three sciences.		
	The Trilogy course aims to give students a deeper understanding of basic scientific ideas, and provide them with the scientific understanding needed to progress to A-level studies in science.		
	Throughout the course pupils will study the key elements of all three sciences as well as show practical competency through the study in detail of key practical tasks. These tasks develop planning, analysis, concluding and evaluation skills as well as giving pupils an opportunity to learn through experience.		
	Some students will have the option of taking the Triple Science course where they will receive three individual GCSEs in Biology, Chemistry and Physics. This course is aimed at students who know they want to pursue a degree in veterinary medicine, medicine, or the pure sciences (Biology, Chemistry and Physics) specifically.		
Course Structure	The course is linear with final examinations at the end of Year 11. There are two tiers of entry for the GCSE examination Higher & Foundation.		
Assessment	In GCSE Science Trilogy, students complete six examinations: two in Biology, two in Chemistry and two in Physics. The results are combined to give the equivalent two GCSEs in Science. All examinations are equally weighted.		
	In Triple Science there are two equally weighted 1hr 45 min exams for each course with defined content:  BIOLOGY PAPER 1: Cell biology; Organisation; Infection and response; Bioenergetics.  BIOLOGY PAPER 2: Homeostasis and response; Inheritance, variation and evolution; Ecology.  CHEMISTRY PAPER 1: Atomic structure and the periodic table; Bonding, structure, and the proportion of matters Quantitative shomistry. Chemical		
	structure, and the properties of matter; Quantitative chemistry, Chemical changes; Energy changes.  CHEMISTRY PAPER 2: The rate and extent of chemical change; Organic chemistry; Chemical analysis, Chemistry of the atmosphere; Using resources.  PHYSICS PAPER 1: Energy; Electricity; Particle model of matter; Atomic structure.  PHYSICS PAPER 2: Forces; Waves; Magnetism and electromagnetism; Space physics.		
Career Opportunities	These GCSEs will lead onto numerous career pathways and further education options including medicine, sports science, physiotherapy, nursing, midwifery, teaching, finance, law, engineering, business		
Further Information	Mrs L Hampson or Mr L Berry I.hampson@jfan.org.uk or I.berry@jfan.org.uk		



		THE PARTY OF THE P	
Subject	Computer Science		
Exam Board	OCR		
Overview	The computer science qualification teaches about the modern and changing world of computer science. Computer science is a practical subject where learners can apply the knowledge and skills learned in the classroom to real world problems. It is an intensely creative subject that involves invention and will value computational thinking, helping learners to develop the skills to solve problems and design systems that do so.  Computer Science will encourage learners to:  understand and apply the fundamental principles and concepts of Computer Science, including abstraction, decomposition, logic, algorithms, and data representation  analyse problems in computational terms through practical experience of solving such problems, including designing, writing and debugging programs  think creatively, innovatively, analytically, logically and critically  understand the components that make up digital systems, and how they communicate with one another and with other systems  understand the impacts of digital technology to the individual and to wider society  apply mathematical skills relevant to Computer Science.  NB: To study this course you must have an appropriate level of Mathematics – you will need approval from the Senior Leadership Team.		
Course Structure	Students will learn about the components that make up a computer system including the central processing unit, memory, storage, peripherals and software. This unit also covers networks, system security and ethical and legal concerns including the impacts of digital technology on individuals and society.	Component 02 – Computational Thinking, Algorithms and Programming  This unit develops students' understanding of the fundamental principles of computer science. They will study searching and sorting algorithms, learn to analyse and decompose problems and develop algorithms using sequence, selection and iteration. The students will also learn Boolean logic, high and low level languages, the Python programming language and about Integrated Development Environments.	
Assessment	The examination at the end of the course consists of two 1 hour 30 minute written papers covering Component 1 & 2. There is no coursework component.		
Will I enjoy the course?	This course is designed to explore the world of programming, networks, cyber-security, electronic communications and even some robotics. This course is a challenge that will suit people who enjoy logic puzzles, problem solving and who can employ lateral thinking. The course would especially suit those who might want to either work in the computer industry or those who have a real interest in how computer systems work.		
Career Opportunities	GCSE Computer Science provides an excellent foundation for further study and exciting careers in digital technology such as robotics, artificial intelligence, systems management and software, web and database development.		
Further Information	Mr L Driscoll I.driscoll@jfan.org.uk		



Subject	Geography		
Exam Board	AQA		
Overview	In our increasingly complex and ever changing world it has never been more important to understand how and why it works. GCSE Geography is a dynamic and varied subject which aims to examine the interactions between the human and natural environments. The course covers elements of both physical and human Geography. The course will also help students develop many transferable skills in areas such as map reading, numeracy, literacy and ICT. Importantly students will learn to use these skills together, in order to formulate their opinions and justify their views. Fieldwork is an essential part of the course, and will take place in Cambridge and the Norfolk coast, where students will plan and undertake investigations themselves, helping them to become more independent learners.  As a GCSE geographer there is an additional opportunity to participate in a residential trip to Iceland to see many of the land forms and processes that are studied in their raw majesty. There is an additional cost for this experience.		
Course Structure	Unit 1 Living with the physical environment  • The challenge of natural hazards • Physical landscapes in the UK • The living world	Unit 2 Challenges in the human environment  Urban issues and challenges The changing economic world The challenge of resource management	Unit 3 Geographical applications and skills  Issue evaluation Fieldwork
Assessment	There is a written resource-based examination for each unit. Units 1 & 2 are both 1 hour 30 minutes and worth35% of the GCSE. Unit 3 is a written examination of 1 hour worth 30 % and uses pre-release resources available in March of the year of the exam.		
Will I enjoy the course?	You will enjoy this course if you want to study a subject that:  Is relevant to the world you live in and the future  Encourages you to discuss current affairs and issues  Focuses on the environment  Involves practical work outdoors  Is studied through an "issue based", investigative approach  Develops a full range of skills that will be useful in other subjects and in employment		
Career Opportunities	Geography students are amongst the most employable because they possess skills that many employers are looking for. Geographers can make a concise report, handle data, ask questions and find answers, make decisions about an issue, analyse material, organise themselves, think creatively and independently. Careers include:  Leisure and Tourism, Transport, Planning, Exploration, Teaching, Management, Social Work, Insurance, Journalism, Police		
Further Information	Mrs A Hehir a.hehir@jfan.org.uk		



Subject	History
Exam Board	Edexcel
Overview	Studying the History of Britain, Europe and the World over the last 1000 years. The course provides opportunities to explore History in a variety of ways: in depth, across a broad span of time, locality and with reference to a diversity of cultures. It also enables students to study History from a variety of perspectives, including political, social, economic and cultural, thereby encouraging the appreciation of the diversity of the societies studied, and the experiences of the people in these societies.  The study of History aims to stimulate and test the development of historical knowledge and understanding, the evaluation and interpretation of evidence and the ability to construct and communicate historical arguments. These skills are well respected in a wide variety of industries and complement a number of written and analytical subjects studied at GCSE and beyond.
Course Structure	<ul> <li>The GCSE course will cover the following modules:</li> <li>Crime and punishment in Britain c.1000 to present day.</li> <li>Whitechapel, c.1870-1900: crime, policing and the inner city.</li> <li>Early Elizabethan England, 1588-88.</li> <li>The American West, c1835- c1895.</li> <li>Weimar and Nazi Germany, 1918-39</li> </ul>
Assessment	The course is linear with final examinations at the end of Year 11. Paper 1 (30%) assesses Crime and Punishment and Whitechapel using source questions and those which test knowledge and understanding. Paper 2 (40 %) examines Early Elizabethan England and The American West. Both sections of the exam will assess a student's knowledge and understanding and require short and long written responses. Paper 3 (30%) assesses Weimar and Nazi Germany and is a source based exam.
Will I enjoy the course?	Students, who currently enjoy History and want to add to their knowledge of the present, as well as the past, will enjoy GCSE History. History also appeals to students who enjoy debating, researching, presenting, investigating and writing.
Career Opportunities	History is a good subject to study and acquire as a qualification for most careers, in particular, any careers demanding research, written reports, the ability to debate and present arguments such as Law, Journalism, Broadcasting, Civil Service, Teaching, Police, Publishing, Personnel, Banking, Management, Social Work, Insurance, Accountancy, Nursing
Further Information	Mrs C Hemel c.hemel@jfan.org.uk






Subject	Modern Foreign Languages (French/ German/ Spanish)		
Exam Board	Edexcel		
Overview	<ul> <li>A Modern Foreign Language GCSE allows students to develop their ability to communicate with native speakers. They will study across a variety of contexts relevant to their age and interests and will also develop a greater awareness of foreign culture. Students will need to develop and use their knowledge and understanding of grammar progressively through their course of study. The course will involve:</li> <li>Speaking in the form of role-plays, discussions about photos and pictures and general conversation on set themes.</li> <li>Giving opinions and communicate a variety of information including questioning skills.</li> <li>Listening to a variety of target language speakers and situations so that you understand the language when you hear it spoken at normal speed.</li> <li>Reading a variety of texts in the target language, ranging from notices and signs to advertisements, leaflets, letters and magazine or newspaper articles</li> <li>Writing in a variety of styles from structured to more open-ended tasks including some formal and other more creative pieces.</li> <li>Developing your translation skills from and into the target language.</li> </ul>		
Course Structure	Questions across all four language skills are set in common contexts, addressing a range of relevant contemporary and cultural themes. They are organised into five themes, each broken down into topics and sub-topics. The five themes are:  • Identity and culture  • Local area, holiday, travel  • School  • Future aspirations, study and work  • International and global dimension		
Assessment	The course is linear with all examinations taking place at the end of Year 11. You will be assessed in the four language skills: Listening, Speaking, and Writing. Each skill counts as 25% towards the final grade. You will take the GCSE examination at either Foundation or Higher Level.		
Career Opportunities	Travel and Tourism, Hospitality, International Business, Translation, Teaching, Engineering, International Law, Media. Diplomatic Service and Foreign Office Languages make you more employable. Students with any language skills are in great demand in today's global market. You will be an asset to any employer.		
Further Information	Mrs H O'Grady H.OGrady@jfan.org.uk		



Subject	Latin (You must have studied this at KS3)		
Exam Board	Eduqas		
Overview	A GCSE in Latin aims to provide a foundation in linguistic and cultural competence, enabling learners to gain knowledge and understanding of the Roman world through reading and responding to its language and literature. In particular, this specification enables learners to:  develop and deploy their knowledge of vocabulary, morphology and syntax in order to read, understand and interpret straightforward Latin  develop their knowledge and understanding of Latin literature and its associated values and society through the study of original texts, adapted and abridged as appropriate  select, analyse and evaluate evidence to draw informed conclusions from the literature studied to  demonstrate knowledge and understanding of the historical, literary and cultural context of a text and  identify and appreciate its literary form and impact on the reader  develop and apply their critical, analytical and reflective skills to evaluate evidence from a range of sources  develop insights into the relevance of the Latin language, its literature and Roman culture to the modern world.  It also encourages learners to:  deploy their knowledge and understanding of the ancient language to deepen their understanding of English and other languages  relate their knowledge and understanding of the ancient world to other disciplines  develop research and analytical skills which will empower them to become independent students and enquirers, equipping them for further study in arts, humanities and sciences.		
Course Structure	Component 1: Latin Language  Written examination 1 hour 30 minutes 50% of qualification The passages set for the exam will be either on mythology, daily life or history.	Component 2: Latin Literature and Sources (Themes)  Written examination 1 hour 15 minutes 30% of qualification You study Roman authors in un-adapted Latin (e.g. Virgil, Apuleius, Caesar, Tacitus and Pliny).	Component 3B: Roman Civilisation  Written examination 1 hour 20% of qualification
Assessment	The course is linear with all examinations taking place at the end of Year 11. There are no separate tiers of entry.		
Further Information	Mrs H O'Grady H.OGrady@jfan.org.uk		



Subject	Additional Study Support
Overview	<ul> <li>This timetabled option:</li> <li>Allows students to receive some additional support with their learning – this includes practising and further developing literacy and numeracy skills.</li> <li>Helps students to develop their independence and individual study skills.</li> <li>Gives students space and time to concentrate on producing quality work in a less formal, yet well supported atmosphere.</li> <li>Provides access to a range of resources and ICT facilities.</li> </ul> This option is only available to students on the SEND register who the Learning Support team feel would benefit from additional targeted support to complement their GCSE studies. If your son/daughter wishes
	to be considered for this option, then please contact Mrs Woods.
Further Information	Mrs L Woods SENDCo. I.woods@jfan.org.uk







Cubicat			
Subject	Art and Design		
Exam Board	Edexcel		
Overview	The three year course covers a range of techniques such as drawing, painting, printing, collage, textiles, 3D and where appropriate IT. Students will look at how ideas, feelings and meanings are conveyed in images and artefacts and how they relate to their social, historical and cultural contexts. A variety of styles and traditions are looked at including contemporary practitioners in art, craft and design.  GCSE Art follows on from what you have learnt at Key Stage 3. However, instead of the class teacher telling you exactly what to do each lesson, projects will start with teachers introducing you to skills and approaches. You are then encouraged to develop your own ideas and skills in response to a given theme. Teachers advise, demonstrate processes and set specific tasks to help you develop your artistic experience. Your work will be assessed against the KS4 assessment criteria and individual targets will be set to help you improve over time. Ultimately you are in charge of what you produce and you will always be encouraged to exploit your strengths and individual talents.		
	* Please note because of the nature of the assessment, it is not advised to study this subject alongside Photography unless under consultation with Miss Sharpe		
Course Structure	Component 1: Personal Portfolio 60% Students are introduced to a wide range of artistic methods and materials. Students learn how the work of other artists can inspire them further and inform their decisions when creating personal responses.	Component 2: Externally Set Assignment 40% Students receive a set theme as a starting point. Students are expected to interpret the theme using their own ideas and choice of media in order to create a personal response.	
Assessment	The work produced for assessment is under controlled conditions.  Unit 1: Internally set, marked and standardised and externally moderated (approximately 45 hours supervised activity).  Unit 2: Externally set, internally marked and standardised and externally moderated (approximately 30 hours supervised activity, including 10 hours of sustained focus).		
Will I enjoy the course?	You will enjoy this course if you are creative; enjoy drawing, painting and exploring a range of media. If you like a challenge, enjoy thinking, analysing images and looking at art and design this is the course for you. It is a demanding, but rewarding. Above all you will enjoy this course if you are interested in developing your artistic skills and talents.		
Career Opportunities	In addition to skills of independent learning, creative thinking and technical skills, there are hundreds of jobs directly linked with Art.  These include: Architecture, Interior Design, Furniture Design, Computer Related Design, Illustration, Fashion Design, Graphic Design, Animation, Advertising, Teaching, Art Administration, Film and Television, Furniture Design, Garden Design, Theatre Design (costume and set), Makeup Artist and Jewellery Design, Ceramicist, Publicity, Sculptor, Painter, Printmaker, Museums and Gallery work, Archaeology, Art Therapy, Painting or Artefact Restoration, Art Critic.		
Equipment needed	You will need a portfolio, sketchbook, basic paints. Some of these items can be ordere	c drawing equipment, craft knife, adhesive, and ed through the school at a reduced rate.	
Further Information	Miss L Sharpe I.sharpe@jfan.org.uk		

## **Free CHOICES**



Subject	Business Studies	
Exam Board	AQA	
Overview	One of the great things about studying Business Studies is that students learn about real life businesses; many of which they are already familiar with. There is a continual focus on explaining theory in the context of actual business situations. The aim is to encourage an interest and understanding of the subject within a wider, real world context. You will learn the practicalities, such as the numbers behind the business, but also why some succeed when others fail.	
Course Structure	Component 1: INFLUENCES OF OPERATIONS & HRM ON BUSINESS ACTIVITY	Component 2:INFLUENCES OF MARKETING & FINANCE ON BUSINESS ACTIVITY
	This component will focus on the following areas, with a particular focus on how the business operates and the functions that employees/labour have within a business:  • Business in the real world • Influences on business • Business operations • Human Resources	This component will focus on the following areas, with a particular focus on promotion and marketing:  Business in the real world  Influences on business  Marketing  Finance
Assessment	Unit 1 and 2 will be assessed in Year 11 by two 1 hour 45 minute exams both worth 50% of the GCSE. In both papers, section A has multiple choice questions and short answer questions worth 20 marks, section B has one case study/data response stimuli with questions worth approximately 34 marks and section C has one case study/data response stimuli with questions worth approximately 36 marks.	
Will I enjoy the course?	You will enjoy this course if you are interested in the 'world of work', if you are curious to find out how a business operates or factors that might influence its success, and if you have an interest in current affairs.	
Career Opportunities	A business discipline is applicable to all career fields, it is however useful if you are interested in careers such as accountancy, banking, finance, marketing, retail management, human resources, market research, teaching - in fact, any career, from law to setting up your own business.	
Further Information	Mr J Bennett j.bennett@jfan.org.uk	

# **Free CHOICES**



			4 32 8 4 4 4 4 6
Subject	Drama	Drama	
Exam Board	AQA		
Overview	The course offers students the opportunity to explore drama as a practical art form in which ideas and meaning are communicated to an audience through choices of form, style and convention. Drama affords the student over 40 practical life skills embedded within the work that they do. These are skills that are easily transferable to any future profession and will help students learn more about themselves. Students will be introduced to key practitioners, theoretical influences and influential playwrights; whilst developing and building their core practical performance skills.  Whilst there is a fundamental emphasis on the practical element in this course, the building up of a lively portfolio full of inspirational ideas, collaboration and experimentation and finally evaluation, is also a central part of the course. Although we focus on acting during the course for assessment purposes, students are encouraged to learn and explore all theatrical elements, including: lighting, sound, make-up, costume and masks.  Drama offers students the opportunity to explore a range of creative as well as critical thinking skills while engaging and encouraging them to become imaginative and confident performers and designers. It implements and instills key skills applicable to a variety of careers as you learn to present yourself in public with confidence. You will also learn to collaborate, communicate and negotiate with others, think analytically and evaluate effectively. You will gain the confidence to pursue your own ideas, reflect and refine your efforts. Whatever the future holds, you will emerge with a toolkit of transferable skills, applicable both in further studies and in the workplace.		
Course Structure & Assessment	Component 1: Understanding drama This component is a written exam in which students are assessed on their knowledge and understanding of how drama and theatre is developed and performed, including in connection to a set play and on their ability to analyse and evaluate the live theatre work of others.  The paper constitutes 40% of the GCSE. Students have 1 hour and 45 minutes to answer the paper. The paper is divided into three compulsory sections:  Section A: Theatre roles and terminology Section B: Study of set text Section C: Live theatre production.	Component 2: Devising Drama (practical)  This is a practical component in which students are assessed on their ability to create and develop ideas to communicate meaning for theatrical performance, apply theatrical skills to realise artistic intentions in live performance and analyse and evaluate their own work.  Component 2 constitutes 40% of the GCSE. It is marked by teachers and moderated by AQA.  Students are required to complete the following two assessment tasks:  • produce an individual Devising log documenting the devising process  • contribute to a final devised duologue or group performance	Component 3: Texts in practice (practical)  This component is a practical component in which students are assessed on their ability to apply theatrical skills to realise artistic intentions in live performance.  Component 3 constitutes 20% of the GCSE. It is marked by AQA.  For this component students must complete two assessment tasks:  • study and present a key extract (monologue, duologue or group performance)  • study and present a second key extract (monologue, duologue or group performance) from the same play.
Career Opportunities	This course can lead you on to study A Level Theatre and Drama studies. Careers include Teacher, Actor, Stagehand, Prop Designer, Stage Designer, Director, Producer, Scriptwriter		
Further Information	Miss R Aniff r.aniff@jfan.org.uk		

# **Free CHOICES**



		O PROPERTY OF THE PARTY OF THE	
Subject	Design Technology		
Exam Board	OCR		
Overview	GCSE Design and Technology gives students the opportunity to experience many aspects of the design world. They will learn design thinking and communication techniques, use of different materials and modern industrial manufacture processes, while investigating influential designers. They will learn all aspects of being a successful designer and how to market their product to particular target markets.  Please note: Electronics, Resistant Materials and Graphics are not available as separate disciplines but students will study elements of all of these to develop knowledge of the core principles of Design and Technology. Pupils will also be required to demonstrate 'indepth' knowledge of either timber, polymers, metals or paper/boards.		
Course Structure & Assessment	Component 1: Principles of design and technology	Component 2 & 3: Iterative design challenge	
	2 hour written examination 50% of GCSE	Non-exam assessment 50% of GCSE	
	Students will be tested on their material knowledge and, application of subject knowledge which includes the role of the designer, the influence and effect they have on the wider world, and maths and science.	Students are required to solve a design problem through the investigation of a target audience, a design brief and exploration of materials and techniques. Through this process students will record their findings and present their ideas and the creation of a working prototype in a design folder	
Will I enjoy the course?	Design Technology offers so many opportunities and there are no two pieces of work which are exactly the same. Candidates are given opportunities to explore new design and express themselves through what they would like to manufacture. Students must understand that the Non-exam assessment (NEA) is of GCSE standard and therefore a much higher level to what they have experienced in Key Stage 3. Students who choose this option must be creative and prepared for hard work and extra hours in the technology department at lunch times, weekends and school holidays.		
Career Opportunities	As Design and Technology is a direct result of the world around us, and applies to everything we use, the job possibilities are vast. Any job which includes an understanding of peoples' needs can be achieved from the skills learnt through Design and Technology. Some examples are: Graphic Design, Furniture Design, Upholstery, Film/Stage Set Design, Jewellery Design, Interior Design, Window Design and dressing, Advertising, Architecture, Surveying, Project Management, Construction, Teaching, Costume Design		
Further Information	Miss L Sharpe I.sharpe@jfan.org.uk		





Subject	Food Preparation and Nutrition	
Exam Board	AQA	
Overview	<ul> <li>By studying food preparation and nutrition learners will:</li> <li>Develop knowledge and understanding of the functional properties and chemical characteristics of food as well as a sound knowledge of the nutritional content of food and drinks.</li> <li>Understand the relationship between diet, nutrition and health, including the physiological and psychological effects of poor diet and health.</li> <li>Understand the economic, environmental, ethical and socio-cultural influences on food availability, production processes, diet and health choices.</li> <li>Demonstrate knowledge and understanding of functional and nutritional properties, sensory qualities and microbiological food safety considerations when preparing, processing, storing, cooking and serving food.</li> <li>Understand and explore a range of ingredients and processes from different culinary traditions (traditional British and international) to inspire new ideas or modify existing recipes.</li> </ul>	
Course Structure & Assessment	Paper 1: Food preparation and nutrition Theoretical knowledge of food preparation and nutrition  • Written exam: 1 hour 45 minutes  • 100 marks  • 50% of GCSE	Non-exam assessment (NEA)  Task 1: Food investigation (30 marks)  Students' understanding of the working characteristics, functional and chemical properties of ingredients. Practical investigations are a compulsory element of this NEA task.  • Written or electronic report (1,500–2,000 words) including photographic evidence of the practical investigation  Task 2: Food preparation assessment (70 marks) Students' knowledge, skills and understanding in relation to the planning, preparation, cooking, presentation of food and application of nutrition related to the chosen task. Students will prepare, cook and present a final menu of three dishes within a single period of no more than 3 hours, planning in advance how this will be achieved.  • Written or electronic portfolio including photographic evidence. Photographic evidence of the three final dishes must be included.
Will I enjoy the course?	Food Preparation and Nutrition is an enjoyable course if you are interested in the science of food, how the ingredients work within the food we make and within our bodies. There will be some practical food work, investigating the science of how variables can change the make up of the food and some opportunities to develop making skills. There will also be theory work that will link in with the practical's and you must be prepared to carry out research, planning and evaluation work to support this. There are opportunities for you to present your work using ICT.	
Career Opportunities	Food Preparation and Nutrition can lead to a number of careers not just those directly linked with the food industry. It can also help to support applications to a wide range of further education courses such as Food Science, Product Development, Food and Nutrition, Sports Science, Midwifery and Nursing, Medicine, Dietetics, Catering and Hospitality, Food Journalism and PR, Food Styling and Photography, Food Retail and Environmental Health.	
Further Information	Mrs C Brenner c.brenner@jfan.org.uk	





Subject	Media Studies		
Exam Board	OCR		
Overview	Media Studies is the study of the ways creators communicate with us through mediums — that is ways of communication like television, newspapers, advertising online, film and radio. Every medium also has it's own unique language and we study the HOW and WHY of these. We also look at different arguments about media products and seek to come up with our own ideas about them. We aim to give students the understanding of not only the choices producers make when creating media products and their intentions in doing so but also becoming producers ourselves and creating our own media messages.		
Course Structure & Assessment	Television and promoting media Written paper 1hr 45 minutes (including 30 minutes viewing time) 35% of total GCSE  Section A: Television Learners will engage with one in-depth study covering contemporary and historic television products, responding to questions covering the whole of the theoretical framework and a range of media contexts.  Section B: Promoting Media Learners will study media products from the same global conglomerate producer illustrating the media forms of film, advertising and marketing, and video games	Written paper 1hr 15 minutes 35% of total GCSE  Section A: Music Learners will engage with one in-depth study covering magazines. Learners will also engage with music videos and radio. Learners will respond to questions covering the whole of the theoretical framework.  Section B: The News Learners will engage with one in-depth study covering online, social and participatory media. Learners will also engage with newspapers. Learners will respond to questions covering the whole of the theoretical framework and a range of media contexts.	Non-Exam Assessment 30% of total GCSE  Learners will create media products through applying knowledge and understanding of media language and media representations from the theoretical framework to express and communicate meaning to an intended audience.
Will I enjoy the course?	You will enjoy this course if you are interested in how the media works around you and if you are interested in what you watch, play and take part in every day. The course also has a strong creative, practical element which many find enjoyable.		
Career Opportunities	The UK leads the way worldwide in the study of media related subjects; globally media industries are worth £977 billion. Media Studies naturally leads to careers in journalism, film/TV, marketing, advertising or public relations, but an awareness of how the world of media can also support other careers, such as business, social work, law, medicine and education.		
Further Information	Ms S Mapp s.mapp@jfan.org.uk		





Subject	Music		
Exam Board	Eduqas		
Overview	GCSE Music is about making and listening to music. It covers performing, composing and listening in a wide variety of musical styles including music from the 1700s up to and including music from the present day. You will also explore musical structures and devices and study music from films and from around the world.  GCSE Music is considered an academic course and will require you to be able to read music. You should also be able to perform on an instrument or voice and the minimum required level for this is around Grade 3 by the final year of the course.		
Course Structure & Assessment	Component 1: Performing Non-exam assessment: internally assessed, externally moderated 30% of qualification  You will perform (play or sing) and submit between four and six minutes of music in total. The pieces can be in any style and on any instrument but one must be with other players (ensemble). It is recommended that the pieces you perform are around Grade 3 Level, but that does not mean that you have had to have previously taken and passed the graded (ABRSM/Rock School) exam. You will be expected to receive tuition on your instrument/voice for this part of the course and your instrumental/singing teacher will help you pick the most appropriate pieces. Your performances will be recorded and marked by your classroom teacher.	Component 2: Composing Non-exam assessment: internally assessed, externally moderated 30% of qualification  You will compose two pieces: one in response to a brief set by the exam board, and the other a free composition with the brief set by you. The combined duration of the compositions must be of at least three minutes and each composition should be a minimum of one minute in length . You may also use technology to record work and to produce printed scores and extract parts.	Component 3: Appraising Written examination 1 hour 15 minutes 40% of qualification  This component is assessed via a listening examination. Eight questions in total, two on each of the four areas of study. Area of study: 1: Musical Forms and Devices 2: Music for Ensemble 3: Film Music 4: Popular Music  Two of the eight questions are based on extracts set by exam board.
Will I enjoy the course?	<ul> <li>You will enjoy this course if you want to study a subject that:</li> <li>Involves performing</li> <li>Involves listening to and analysing all kinds of music</li> <li>Involves composing and arranging music</li> <li>Gives you the opportunity to play music with others in a rock group, band, orchestra or choir</li> <li>Gives you the opportunity to learn more about, and use, music technology</li> </ul>		
Career Opportunities	This course could be the springboard for a career in music performance, composition or jobs such as music therapy or teaching. However, music will also prepare you for a wide range of careers, as you will develop life-skills that are highly valued by employers, including: critical and creative thinking, aesthetic sensitivity, emotional awareness, cultural understanding, self-discipline, self-confidence and self-motivation.		
Further Information	Mr N Collins n.collins@jfan.org.uk		






Subject	Physical Education		
Overview	PE qualifications encourage students to understand their body's reaction and adaptation following physical activity, how to improve the practical performance in physical activity and what barriers are faced by people wanting to engage in physical activity. Theory PE is seen as the practical application of Science.		
	We have two options available to study from Year 9. We will deliver one unit of work that is consistent across both courses before confirming the course that your son or daughter will study, based on the qualification that gives them the greatest opportunity to achieve the best outcome. Both qualifications build on knowledge, understanding and techniques that have been developed in Core Physical Education and Science in Key Stage 3, focusing on the effect that sport and exercise has on the body. Please note that the high academic nature of both qualifications requires most of the practical aspect to be delivered during Core Physical Education lessons.		
	Both qualifications will enable students to access future pathways into post 16 courses including BTEC and A Level, before further studies at university level. Both qualifications offer very similar subject content, with the main difference being the method of assessment. For more information about both qualifications, it is important to speak to the teachers in the PE department on Options Evening.		
Qualification & Examination Board	GCSE Physical Education (Edexcel)	Cambridge Nationals Level 2 Certificate in Sport Science (OCR)	
Course Structure	Component 1 – Fitness and Body Systems Topic 1: Applied anatomy and physiology Topic 2: Movement analysis Topic 3: Physical Training Topic 4: Use of data  Component 2 – Health and Performance Topic 1: Health, fitness and well-being Topic 2: Sport psychology Topic 3: Socio-cultural influences Topic 4: Use of data	Mandatory units Unit 1 - Reducing the risk of sports injuries (exam) Unit 2 - Applying the principles of training  Optional units (2 of)) Unit 3 - The body's response to physical activity Unit 4 - Sport psychology Unit 5 - Sport nutrition Unit 6 - technology in sport	
Assessment	36% - 1 hour 45 exam – Component 1 24% - 1 hour 45 exam – Component 2 10% - 1 written NEA 30% - 3 Practical Sports Performance Grading scale 9 - 1	1 hour exam – Unit 1 3 written Non-Exam Assessment (Unit 2 plus two more optional units)  Grading scale Pass-Distinction*	
Suitable for:	<ul> <li>Students who have two or more sports that are performed to a good level both in and out of school.</li> <li>Students who have a strength in the retention of knowledge for exams.</li> </ul>	<ul> <li>Students who have less than two sports that are performed to a good level both in and out of school.</li> <li>Students who find exams challenging</li> </ul>	
Further Information	Mrs L Dunlop I.dunlop@jfan.org.uk		





Subject	Photography	
Exam Board	Edexcel	
Overview	The three year course covers a range of photographic techniques and processes such as lighting, viewpoint, aperture, depth of field, shutter speed and movement, chemical processes appropriate to darkroom practices and digital editing. Students will explore portraiture, location photography, studio photography, experimental imagery, installation, documentary photography, photo-journalism and moving image ( <i>stop motion photography</i> ). In addition, students will look at how ideas, feelings and meanings are conveyed through photographs and how they relate to their social, historical and cultural contexts. A variety of styles and traditions are looked at including contemporary practitioners in art, photography and design.	
	GCSE Photography links with key art movements and topics that you have learnt at Key Stage 3. However, instead of the class teacher telling you exactly what to do each lesson, projects will start with teachers introducing you to a theme that will develop your skills and approaches. Teachers advise, guide you and give you specific tasks to help you produce a personal response. By the end of the course you will be competent in your ability to use a range of editing software, particularly Adobe Photoshop.	
	* Please note because of the nature of the assessment, it is not advised to study this subject alongside Art and Design unless under consultation with Miss Sharpe.	
Course Structure	Component 1: Personal Portfolio 60% Students are introduced to a wide range of photographic methods and materials. Students learn how the work of other photographers can inspire them further and inform their decisions when creating personal responses.	Component 2: Externally Set Assignment 40% Students receive a set theme as a starting point. Students are expected to interpret the theme using their own ideas and choice of media in order to create a personal response.
Assessment	The work produced for assessment is under controlled conditions.  Unit 1: Internally set, marked and standardised and externally moderated (approximately 45 hours supervised activity).  Unit 2: Externally set, internally marked and standardised and externally moderated (approximately 30 hours supervised activity, including 10 hours of sustained focus).	
Will I enjoy the course?	You will enjoy this course if you are creative; enjoy taking photographs, using editing software and exploring a range of media. If you like a challenge, enjoy thinking, analysing images and looking at art, design and photographic artwork this is the course for you. It is a demanding, but very rewarding course. Above all you will enjoy this course if you are interested in developing your artistic and photographic skills and talents.	
Career Opportunities	Photographer, Graphic Designer, Magazine Features Editor, Medical Illustrator, Press Photographer, Television Camera Operator, Advertising Art Director, Digital Marketer, Film/Video Editor, Media Planner, Teacher, Visual Merchandiser, Web Content Manager, Web Designer.  Students can progress onto A Levels, apprenticeships, foundation course in Art and Design and undergraduate degrees at university.	
Equipment needed	You will need a portfolio, sketchbook, basic drawing equipment, craft knife, adhesive, and paints. It is not essential that you have your own DSLR camera to study Photography at GCSE level, however, it can be beneficial. Some of these items can be ordered through the school at a reduced rate.	
Further Information	Mrs K Daveta k.daveta@jfan.org.uk	





		and produced appropriate
Subject	Religious Studies	
Exam Board	AQA	
Overview	GCSE Religious Studies is an additional of knowledge and understanding further. The Students will be expected to show their application of teachings from religion and specific references to sources of wisdoms sacred texts. They may refer to any relevances of the Buddha, the Bible, the Cartesian sermons of the Buddha, the Bible, the Cartesian services and the Cartesian services are services and the Buddha, the Bible, the Cartesian services are services and the Buddha, the Bible, the Cartesian services are services and the Buddha services are services are services and the Buddha services are services and the Buddha services are services and the Buddha services are services are services are services are services are services and the Buddha services are services ar	his qualification is linear.  understanding of religion through the d beliefs. They will also be expected to make and authority including scripture and/or rant religious text such as the Pali Canon, the atechism of the Catholic Church, the Vedas the Torah and Talmud, and the Guru Granth and understanding that: are, in the main, Christian are diverse. addhism, Hinduism, Islam, Judaism and
Course Structure & Assessment	Component 1: The study of religions: beliefs, teachings and practices  • Written exam: 1 hour 45  • 50% of GCSE  Beliefs, teachings and practices of Christianity and Islam	<ul> <li>Component 2: Thematic studies</li> <li>Written exam: 1 hour 45 minutes</li> <li>50% of GCSE</li> <li>Religious, philosophical and ethical studies focussing on Christian and Muslim responses to the following ethical issues:</li> <li>Relationships and families.</li> <li>Religion, peace and conflict</li> <li>Religion, crime and punishment.</li> <li>Religion, human rights and social justice.</li> </ul>
Career Opportunities	Employers look for someone with an enquiring mind, understanding and an appreciation of other people's points of view, and an ability to reach clear, informed decisions. These are all skills which are developed in Religious Studies. Specifically, an RS qualification meets needs in broadcasting, law, journalism, publishing and teaching, as well as full time work with religious agencies. There are also many exciting and fulfilling opportunities to work abroad, long and short term. The understanding gained in RS can enhance work undertaken in a variety of fields including medicine and the building industry.	
Further Information	Mrs C Hemel c.hemel@jfan.org.uk	





Subject	Sociology	
Exam Board	AQA	
Overview	GCSE Sociology helps students to gain knowledge and understanding of key social structures, processes and issues through the study of families, education, crime and deviance and social stratification.  Sociology is the study of how the social world works. We will look at areas such as the education system, crime and the family and consider how they fit together to create society. GCSE Sociology aims to broaden students' minds, helping them to see their world from different perspectives in new and thought-provoking ways.  Sociology will enable you to question how society is organised. You will learn to understand people's experiences in different social groups and how to consider opinions different from your own. You will develop good discussion skills and will also learn how to write a balanced, evaluative essay.  By studying sociology, students will develop transferable skills including how to:  • investigate facts and make deductions  • develop opinions and new ideas on social issues  • analyse and better understand the social world.	
Course Structure	The GCSE course will cover the following modules:  The sociology of families  The sociology of education  The sociology of crime and deviance  The sociology of social stratification  Sociological theory  Research methodology	
Assessment	Paper 1: The sociology of families and education  • The sociology of families • The sociology of education • Relevant areas of social theory and methodology  Students will be expected to draw on knowledge and understanding of the entire course of study to show a deeper understanding of these topics.  Written exam 1 hour 45 minutes 50% of GCSE	Paper 2: The sociology of crime and deviance and social stratification  • The sociology of crime and deviance • The sociology of social stratification • Relevant areas of social theory and methodology  Students will be expected to draw on knowledge and understanding of the entire course of study to show a deeper understanding of these topics.  Written exam 1 hour 45 minutes 50% of GCSE
Career Opportunities	Advertising, Media, Journalism, Careers Guidance, Social Services, Police Force	
Further Information	Mrs E Dobson e.dobson@jfan.org.uk	

# **Options FORM**

### NAME:

## TUTOR GROUP:

Students must select two subjects (ideally one from each block). Students should also choose one reserve choice, since we cannot guarantee that we will be able to accommodate all students in their first choices, as staffing availability and group size are constraints in each block. We will, however, do our very best to satisfy as many of each student's option choices as possible.

Additional Study Support can be chosen as an alternative to an EBacc subject at the discretion of the senior leadership team.

Year 9 Options		
Option B		
Art & Design Design & Technology Drama French Latin Photography Religious Studies Spanish		

Option Choice	Subject
1. E Bacc Language	
2. Free Choice	
Alternative (if not doing a language)	
Reserve 1	

Student signature: Parent/ Carer Signature:

Please return this form to Ms Brown via student reception by Friday 28th February 2020

# Subjects & Rooms for Options Evening

SUBJECT	ROOM(S)
ART	D6
BUSINESS STUDIES	P16
COMPUTER SCIENCE	B7
DESIGN & TECHNOLOGY	B3
DRAMA	DRAMA STUDIO
ENGLISH	P1
FOOD AND NUTRITION	B8
GEOGRAPHY	D1
HISTORY & RE	D12
MATHS	P1
FRENCH & LATIN	P3 (upstairs)
SPANISH & GERMAN	P6 (upstairs)
MEDIA STUDIES	P9
MUSIC	MU1
PHOTOGRAPHY	P25
PHYSICAL EDUCATION	P4
SCIENCE	P1
SOCIOLOGY	D14

